

## H1500.H15C+ Lot No. HC0-4

Cryopreserved Human Hepatocytes Human, Female, Individual

Assured Minimum Yield: 6.0 x 10<sup>6</sup> cells per vial

Viability: 92%

Yield and viability are based on experiments performed at XenoTech using XenoTech's thawing protocol and OptiThaw Hepatocyte Kit.

Enzyme	Marker Substrate Reaction	[S] (µM)	Rate (pmol/million cells/min)
CYP1A2	Phenacetin O-dealkylation	100	270 ± 15
CYP2A6	Coumarin 7-hydroxylation	50	187 ± 33
CYP2B6	Bupropion hydroxylation	500	57.3 ± 5.5
CYP2C8	Amodiaquine N-dealkylation	20	424 ± 79
CYP2C9	Diclofenac 4'-hydroxylation	100	372 ± 41
CYP2C19	S-Mephenytoin 4'-hydroxylation	400	47.2 ± 5.6
CYP2D6	Dextromethorphan O-demethylation	80	63.8 ± 2.4
CYP2E1	Chlorzoxazone 6-hydroxylation	500	49.7 ± 7.3
CYP3A4/5	Testosterone 6β-hydroxylation	250	695 ± 49
CYP3A4/5	Midazolam 1'-hydroxylation	30	193 ± 23
UGT	7-Hydroxycoumarin glucuronidation	100	746 ± 34
SULT	7-Hydroxycoumarin sulfonation	100	$21.3 \pm 0.7$

Values for enzyme activities were determined at a single substrate concentration and are mean ± standard deviation of three or more determinations.

To measure cytochrome P450 (CYP), UDP-glucuronosyl transferase (UGT) and sulfotransferase (SULT) activities, hepatocytes (1 x  $10^6$  /mL) in suspension were incubated in triplicate at  $37 \pm 1^{\circ}$ C for 30 minutes in Optilncubate and marker substrate, at the final concentrations indicated. Metabolite formation was determined by validated LC-MS/MS methods with deuterated metabolites as internal standards.

#### **Donor Information**

Gender:
Age: 72 years of age
Race: Caucasian
Antibody to Cytomegalovirus (CMV): Not Determined
Human Immunodeficiency Virus (HIV): Negative
Hepatitis B Surface Antigen (HbsAg): Negative
Antibody to Hepatitis C Virus (HCV): Negative



# Store in liquid nitrogen, vapor phase

CAUTION: This sample should be considered as a potential biohazard and universal precautions should be followed. Intended for *in vitro* use only.

These data were generated by and are the property of XenoTech. These data are not to be reproduced, published or distributed without the express written consent of XenoTech.

Datasheet prepared 03 May 2018

# H1500.H15C+ Lot No. HC0-4

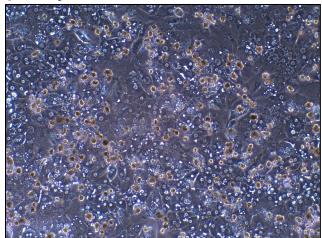
Cryopreserved Human Hepatocytes Human, Female, Individual

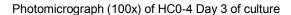
Assured Minimum Yield: 6.0 x 10<sup>6</sup> cells per vial

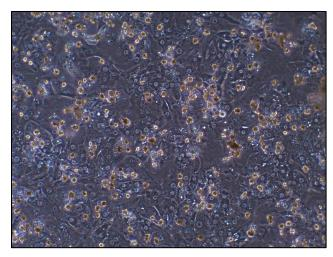
Viability: 92%

Yield and viability are based on experiments performed at XenoTech using XenoTech's thawing protocol and OptiThaw Hepatocyte Kit.

## **Hepatocyte Cell Culture**







Photomicrograph (100x) of HC0-4 incubation day

Recommended Seeding					
Dieta Farmet	Density	Recommended Seeding/			
Plate Format	(million cells/mL)	Feeding Volume Per Well			
6-well format	1.6	1.7 mL			
12-well format	1.6	650 μL			
24-well format	1.6	330 µL			
48-well format	0.75	200 μL			
96-well format	Not Recommended	75 μL			

#### **Induction Data**

	Enzyme	Inducer	mRNA Fold Induction	Marker Substrate Reaction	Enzymatic Fold Induction
(	CYP1A2	Omeprazole (50 µM)	168	Phenacetin O-dealkylation	70.9
(	CYP2B6	Phenobarbital (750 µM)	6.7	Bupropion hydroxylation	3.5
(	CYP2B6	CITCO (100 nM)	5.6	Bupropion hydroxylation	3.0
(	CYP3A4	Rifampin (20 μM)	4.9	Midazolam 1'-hydroxylation	5.4

