

H1000.H15B+ Lot No. HC0-10

Cryopreserved Human Hepatocytes Human, Male, Individual

Assured Minimum Yield: 4.0 x 10⁶ cells per vial

Viability: 89%

Yield and viability are based on experiments performed at XenoTech using XenoTech's thawing protocol and OptiThaw Hepatocyte Kit.

Enzyme	Marker Substrate Reaction	[S] (µM)	Rate (pmol/million cells/min)
CYP1A2	Phenacetin O-dealkylation	100	109 ± 8
CYP2A6	Coumarin 7-hydroxylation	50	87.8 ± 3.4
CYP2B6	Bupropion hydroxylation	500	48.9 ± 2.0
CYP2C8	Amodiaquine N-dealkylation	20	342 ± 36
CYP2C9	Diclofenac 4'-hydroxylation	100	134 ± 14
CYP2C19	S-Mephenytoin 4'-hydroxylation	400	0.89 ± 0.04
CYP2D6	Dextromethorphan O-demethylation	80	79.6 ± 6.4
CYP2E1	Chlorzoxazone 6-hydroxylation	500	60.9 ± 11.9
CYP3A4/5	Testosterone 6β-hydroxylation	250	223 ± 38
CYP3A4/5	Midazolam 1'-hydroxylation	30	39.3 ± 4.3
UGT	7-Hydroxycoumarin glucuronidation	100	693 ± 143
SULT	7-Hydroxycoumarin sulfonation	100	41.8 ± 4.0

Values for enzyme activities were determined at a single substrate concentration and are mean ± standard deviation of three or more determinations.

To measure cytochrome P450 (CYP), UDP-glucuronosyl transferase (UGT) and sulfotransferase (SULT) activities, hepatocytes (1 x 10^6 /mL) in suspension were incubated in triplicate at $37 \pm 1^{\circ}$ C for 30 minutes in Optilncubate and marker substrate, at the final concentrations indicated. Metabolite formation was determined by validated LC-MS/MS methods with deuterated metabolites as internal standards.

Donor Information

Gender: Male

Age: 81 years of age
Race: Caucasian
Antibody to Cytomegalovirus (CMV): Not Determined

All donors tested negative for Human Immunodeficiency Virus (HIV), Hepatitis B Surface Antigen (HBsAg), Hepatitis C Virus, and Rapid Plasma Reagin.



Store in liquid nitrogen, vapor phase

CAUTION: This sample should be considered as a potential biohazard and universal precautions should be followed. Intended for *in vitro* use only.

These data were generated by and are the property of XenoTech. These data are not to be reproduced, published or distributed without the express written consent of XenoTech.

Datasheet prepared 24 January 2019

H1000.H15B+ Lot No. HC0-10

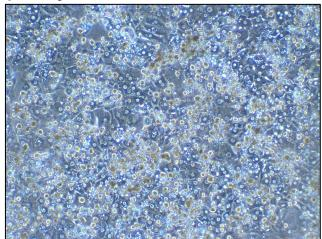
Cryopreserved Human Hepatocytes Human, Male, Individual

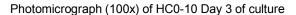
Assured Minimum Yield: 4.0 x 10⁶ cells per vial


Viability: 89%

Yield and viability are based on experiments performed at XenoTech using XenoTech's thawing protocol and OptiThaw Hepatocyte Kit.

Hepatocyte Cell Culture







Photomicrograph (100x) of HC0-10 incubation day

Recommended Seeding Density Recommended Seeding/					
Plate Format	(million cells/mL)	Feeding Volume Per Well			
6-well format	1.6	1.7 mL			
12-well format	1.6	650 μL			
24-well format	1.6	330 µL			
48-well format	Not recommended	200 μL			
96-well format	Not recommended	75 μL			

Induction Data

Enzyme	Inducer	mRNA Fold Induction	Marker Substrate Reaction	Enzymatic Fold Induction
CYP1A2	Omeprazole (50 µM)	638	Phenacetin O-dealkylation	84.0
CYP2B6	Phenobarbital (750 µM)	10.2	Bupropion hydroxylation	8.3
CYP2B6	CITCO (100 nM)	5.0	Bupropion hydroxylation	4.5
CYP3A4	Rifampin (20 µM)	64.9	Midazolam 1'-hydroxylation	15.0

